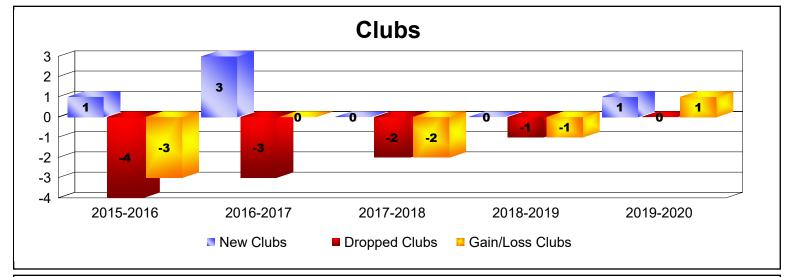
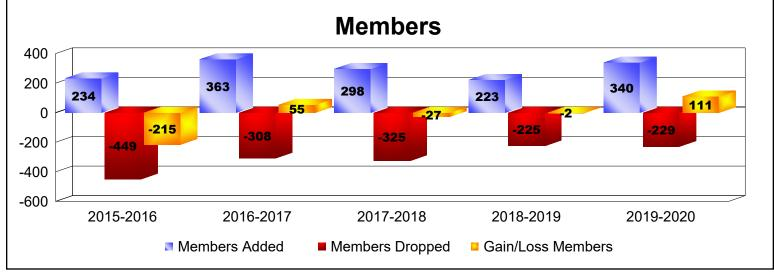
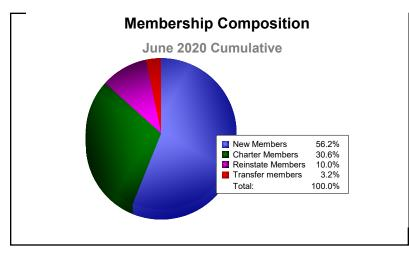
District 4 L2

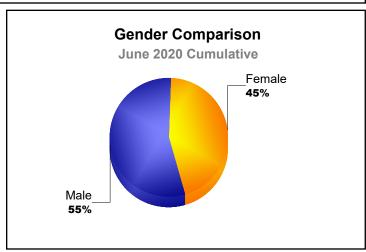
As of June 2020 Cumulative

Year	New Clubs	Dropped Clubs	Gain/ Loss Clubs	New Members	Charter Members	Reinstate Members	Transfer Members	Total Member Added	Total Members Dropped	Gain/ Loss Members
2015-2016	1	-4	-3	150	61	15	8	234	-449	-215
2016-2017	3	-3	0	221	79	57	6	363	-308	55
2017-2018	0	-2	-2	222	16	56	4	298	-325	-27
2018-2019	0	-1	-1	194	5	18	6	223	-225	-2
2019-2020	1	0	1	191	104	34	11	340	-229	111
Average	1	-2	-1	196	53	36	7	292	-307	-16









MBR0065 Page 1 of 1 7/7/2020 3:39:11AM